### **OSS INDICATORS NEWSLETTER**

http://www.oss.cc

Table of Contents	
THIS WEEK'S INDICATORS	2
NEXT WEEK'S INDICATORS	6
LAST WEEK'S OSS INDICATORS RESULTS	-
OPTION TRADES	-
	0

INDICATOR KEY							
Column R = Reversals	Column T = Trend						
<ul> <li>A = Astrological</li> <li>C = Cyclical</li> <li>D = Dynamic</li> </ul>	<ul> <li>Expected trends for the week</li> <li>Especially likely when enclosed in ()'s</li> </ul>						
<ul> <li>G = Gann</li> <li>L = Linear</li> <li>- = Weaker than normal</li> </ul>	Column HIGH/LOW/CLOSE						
<ul> <li>+ = Stronger than normal</li> </ul>	Will be filled-in at the end of the week with OEX data.						
Column V = Volatility							
<ul> <li>The higher the number, the greater the volatility</li> <li>The highest number for the week should see the largest move</li> </ul>							
<u></u>							

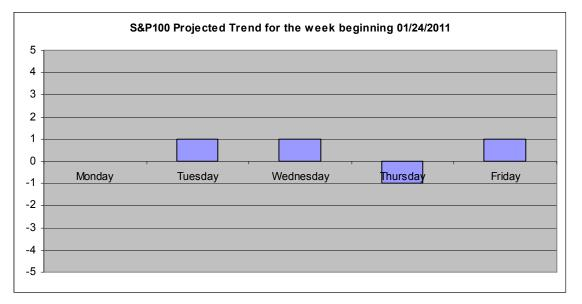
Note: I added a cyclical chart for Google over the last year. It is showing a strong correlation to the cyclical projections.

Gold and Silver should hit their lows this week, after which we should see a nice rally.

US Dollar should also start moving higher.

## THIS WEEK'S INDICATORS

OSS INDICATORS Week Beginning: 01/24/2011



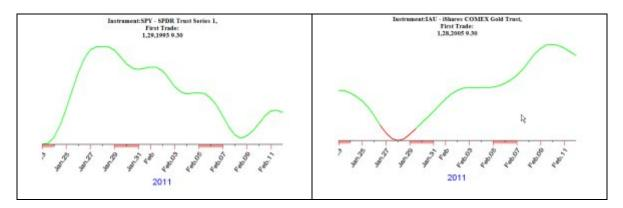
DATE	R	v	т	CLOSE	CHG	CHG%	HIGH	HIGH %	LOW	LOW%
01/24/11		1								
01/25/11										
01/26/11		2								
01/27/11	D									
01/28/11		2	+							

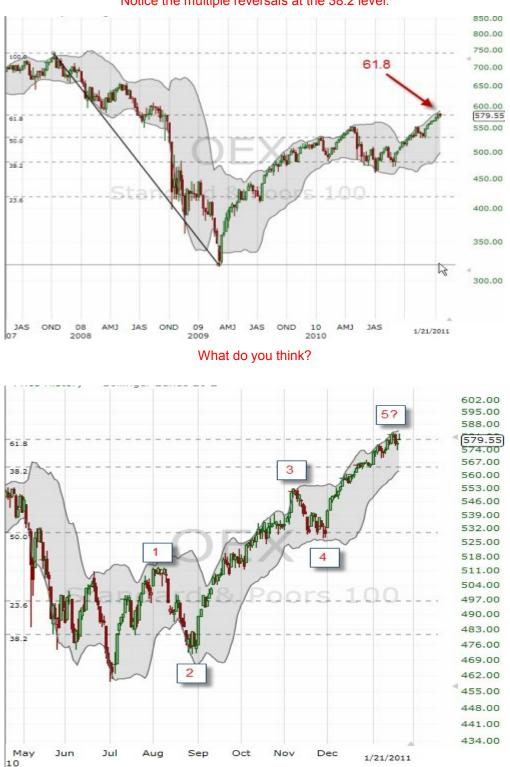
Around the 27<sup>th</sup> we could see a very sharp move followed by a similar move in the opposite direction.

The last week of January through the first week of February is a time when the market has a 90% chance of making a sharp move in one direction, and reversing in a counter trend.

The only reversal we currently have for this time span is the "D" reversal on Thursday. Could be an excellent set-up for a quick trade.

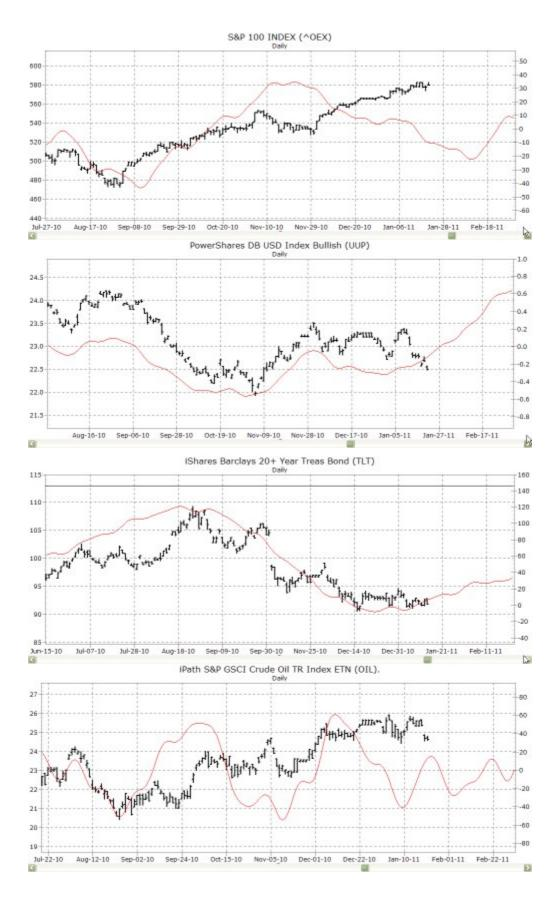
Expect most action to happen in the latter part of the week.



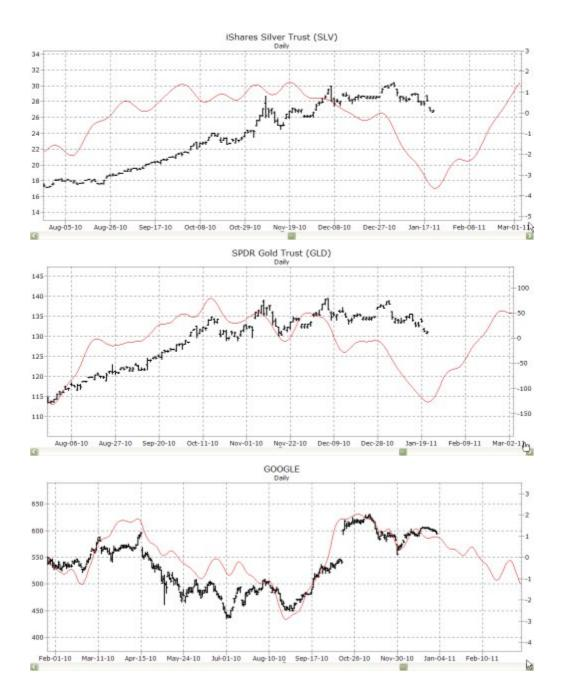


The OEX is at a 61.8 retracement of the high in 10/2007 and the low of 3/2009 Notice the multiple reversals at the 38.2 level.

1/21/2011



Copyright 2003-2010 Handler & Associates, Inc.



# **NEXT WEEK'S INDICATORS**

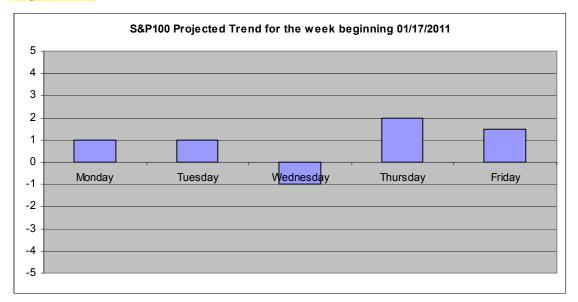
### OSS INDICATORS Week Beginning: 1/31/2011

DATE	R	v	т	CLOSE	CHG	CHG%	HIGH	HIGH %	LOW	LOW%
01/31/11			(-)							
02/01/11		2	(+)							
02/02/11										
02/03/11		1								
02/04/11		2								
The 31 <sup>st</sup> should be a down day. The 1 <sup>st</sup> should be an up day. Whatever trend is in place at the beginning of the week should continue throughout the week.										

## LAST WEEK'S OSS INDICATORS RESULTS

#### OSS INDICATORS Week Beginning: 01/17/2011

#### Largest moves



DATE	R	v	т	CLOSE	CHG	CHG%	HIGH	HIGH %	LOW	LOW%
01/17/11		1	+							
01/18/11		1		582.34	0.02	0.00%	0.72	0.12%	-2.01	-0.35%
01/19/11		1	-	577.47	<mark>-4.87</mark>	<mark>-0.84%</mark>	0.23	0.04%	<mark>-6.31</mark>	<mark>-1.08%</mark>
01/20/11				577.47	0	0.00%	1.36	0.24%	-4.16	-0.72%
01/21/11				579.55	<mark>2.08</mark>	<mark>0.36%</mark>	<mark>5.12</mark>	<mark>0.89%</mark>	1.55	0.27%
First part of the week is looking good.										
Monday is very good.										
Latter part of the week is mixed.										
Full Moon on the 19th. If the markets rally into the 19th, we could see a sharp reversal, but don't forget, this is expiration week. The Govt. has been throwing more money into the system on expiration weeks than any other week.										



😕 Wrong

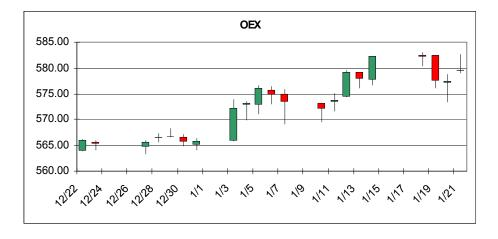
Comment

 $\bigcirc$  As with all Holiday weeks, we do not expect the indicators to work as well. Plus, this was an expiration week.

Before we can say there was a reversal on the 19<sup>th</sup>, we'll have to see how next week turns out.

7

Copyright 2003-2010 Handler & Associates, Inc.



#### **OPTION TRADES**

After the close on the 19<sup>th</sup>, AGQ show a very strong indication to move higher the next. Subscribers were told to buy AGQ JAN11 140 CALLS at the Open on the 20<sup>th</sup>. Unfortunately, the big move up came at the Open. 140 Calls opened up 90%. Maybe not a good idea to follow the recommendation to buy Calls with that size of a move up. Before the end of the day, the price of the 140 Calls had fallen by 50% triggering out standard stop.